HITACHI

Reliable solutions

ZAXIS190W



WHEEL EXCAVATOR

Model Code: ZX190W-5A

Engine Rated Power: 113 kW (152 HP)
Operating Weight: 18 100 - 19 800 kg
Backhoe Bucket: ISO Heaped: 0.52 - 0.82 m³



ZAXIS Empower your Vision.

New ZAXIS provides reliable solutions:

impressive fuel economy, swift front movements, and easy operation.

You'll also find Hitachi technological prowess and expertise,

such as the optimized hydraulic system and engine.

New ZAXIS features the key benefits of high quality,

low fuel consumption, and high durability,

all of which serve to ensure low running costs.

New ZAXIS, which is empowered by comprehensive evolution,

will realize customers' visions and dreams, and pioneer your colorful future.

CONTENTS

More Production with Less Fuel

- · More Improvements in Fuel Consumption (P to PWR)
- · Increased Lifting Capacity
- · Power Boost



High Quality and Durability

- · Enhanced Engine Reliability and Durability
- Durable Design
 Improved Durability of Front Attachment



No Compromise on Operator Comfort

- · Open Footwell

- Comfortable Operating Environment
 Improved Right Front Visibility
 Comfort-Designed Operator Seat · Large, Easy-to-Use Multifunctional Screen



Focused on Safety

- The Large, Multifunctional Color LCD Monitor Does Not Obscure Visibility
 Improved Visibility and Ease of Entry



Simplified Maintenance

- · The Multifunctional Monitor Helps During Maintenance
- · Conveniently Located Inspection Points
- · Bottom Cover for Fuel Tank Cleaning



Support Chain

- · Remote Fleet Management with Global e-Service



ConSite

· Automatic Data Report Service







Achieving Low Fuel Consumption and a Large Workload

The improved HIOS IV system helps reducing hydraulic loss.

The fine-tuned spool and additional solenoid valves reduce the amount of hydraulic oil returned to the tank, in this way increasing efficiency.

More Improvements in Fuel Consumption (P to PWR) -14%

Increased Lifting Capacity +7%

Power Boost

When more digging force is needed, pressing the right button on the control lever will increase digging force by 6% for up to eight seconds.

Hydraulic: 4.5 m at height 3 m ZX190W-5A 7%

Tipping load: 6.0 m at ground level Same as ZX-W-3

Power Boost

		7. Jan	ZX19	0 W -5A	Conventional ZX190W-3				
			Normal	Power Boost	Normal	Power Boost			
Digging	Bucket	kN	116	123	116	\			
Force	Arm	kN_	86	91	86	-			



High Quality and Durability

Enhanced Engine Reliability and Durability



Durable Design



Blade Cylinder Full Cover

The cover to protect the blade cylinder is larger. There is also a structure that conforms to the top and bottom of the blade to protect



Reinforced Outrigger Cylinder Cover

The cover is reinforced to protect cylinder

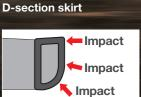
Strong D-section Skirt

The upper structure frame is reinforced with the D-section skirt increase rigidity against damage by obstacles.



Improved Durability of Front Attachment

The boom top and foot are reinforced with thickened high-tensile steel brackets, which incorporate steel bushings to enhance durability. The arm-bucket joint is protected by WC thermal spraying on its contact surfaces to on joint pins, retain grease inside for longer greasing intervals.



♦ Pre-cleaner for **Extending Filter Life**

The pre-cleaner is used in dusty environments. Collected dust is discharged automatically, reducing the frequency of filter cleaning and extending filter life.



(coption

No Compromise on Operator Comfort

Open Footwell

Open footwell under the monitor.

The seat will also slide a long distance providing a comfortable operation environment compared to ZX-3.

- 1 Seat slide range lengthened by 30 mm Backwards: total slide length is 350 mm
- **2** Console slide range lengthened by 40 mm forwards
- **3** Legroom widened by 45 mm



You'll feel comfortable and confident, with plenty of leg space and excellent visibility when operating in the cab.

The new compact console gives more leg space. The new door pillar is shifted rearward by 70 mm to widen an entry space for easy access. A new LED room light, interlocked with the door, turns on when the door opens.

The front window is easily removed and stored overhead using slide rails. The overhead window is openable for ventilation. Ample air conditioner vents are located strategically for uniform air circulation inside the cab.

The control panel and control levers are arranged within easy

reach of the operator. AM/FM radio and AUX port (optional) for a mobile music player are available for a long work day with less fatigue. All these designs focus on operator comfort.

Improved Right Front Visibility

The layout of the right front upper structure was dramatically changed. Also, the shape of the cover was changed dramatically for better visibility on the right front side and the area by right front tire.

Comfort-Designed Operator Seat

The luxury cloth seat is fitted with a headrest and arm rests for operator comfort. The seat can be adjusted in multiple ways, sliding and reclining, to suit operator's size and preferences. The seat can slide rearward by 40 mm more for added leg space.















The Large, Multifunctional Color LCD Monitor Does Not Obscure Visibility

Color monitor has the same size as the pillar in the right front portion of the cab, so as not to block the operator's view.



Rear View Monitor with Improved Visibility

ZX-5's rear view camera has a broadened visual range, so that the operator can see the area right below the counterweight. Moreover, it is possible to view both the operation status icons and the rear view monitor display simultaneously, without the hassle of having to switch between displays.





Improved Visibility and Ease of Entry

Left-side visibility and ease of entry are improved by moving the door pillar to the back.



Side-View Monitor Camera

The side-view camera and monitor are provided as optional equipment for safer operation in confined jobsites.





Camera

Monitor

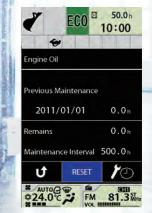




The Multifunctional Monitor Helps during Maintenance

Each time the key switch is turned, the multifunctional monitor indicates the replacement timing of hydraulic oil and the fuel filters, according to the schedule preset by the user. Scheduled maintenance helps to prevent the machine from breaking down.






Bottom Cover for Fuel Tank Cleaning

The fuel tank is equipped with a bottom cover, allowing for easy cleaning of the inside of the tank





filters and separator are accessible from the ground and are concentrated in the pump room, allowing for one-side maintenance.





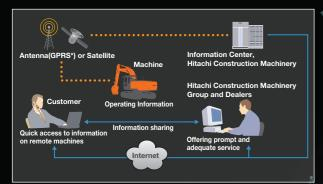


Support Chain is a full customer support system offered after buying a Hitachi machine.

Remote Fleet Management with Global e-Service

Easy Access to On-Site Machines through the Internet

This on-line fleet management system allows you to access each on-site machine from a PC in your office. You can get its operating information and location to increase productivity of the fleet and reduce downtime. Operating data and log are sent to a Hitachi server for processing, and then to customer and dealers around the world. This system is available 24 hours a day, all the year around.



Note: In some regions, Global e-Service is not available by local regulation *General packet radio service

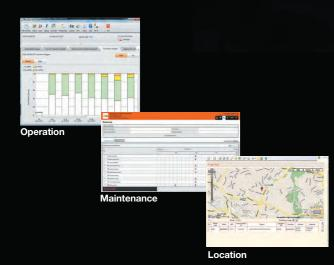
Main Features of Global e-Service

Function

Global e-Service provides easy access to a machine on site, conveying operating information and log, including daily operating hours, fuel level, temperatures, pressures, and likes.

Maintenanc

Maintenance data and log are displayed on a easy-to-read monitor screen, suggesting recommended maintenance for efficient fleet management.



Parts and Service

Hitachi full customer support is available every area on the globe for full customer satisfaction through Hitachi local dealers.

Parts

Hitachi Global Online Network, a parts supply system, is linked with Japan Parts Center, overseas depots and over 150 dealers abroad to deliver on-line parts information, including in-stock parts, order receptions, shipments and delivery period of over one million parts and components.

Genuine Hitachi Parts

Genuine Hitachi parts, meeting Hitachi stringent quality standards, are guaranteed according to Hitachi warranty standards. The use of genuine Hitachi parts, including engine, fuel, hydraulic oil and filters, may slash running costs, and extend machine life.

Ground Engaging Tools (GET)

Hitachi provides an array of Hitachi Ground Engaging Tools developed and built for a variety of applications. Using high-quality, well-maintained GET will help you get customers' trust.

Remanufactured Components

Hitachi components are remanufactured according to the stringent remanufacturing standards at factories around the world. They have high quality equivalent to new ones, and backed up by Hitachi warranty system.

Note: Some dealers do not handle Hitachi Remanufactured Components

Service

Extended Warranty — HELP

Hitachi Standard Warranty System is available on all new Hitachi machines. In addition, Hitachi offers Hitachi Extended Life Programs (HELP) to suit customer expectations – protecting machines under tough operating conditions, avoiding unexpected downtime, and reducing repair costs.

Note: Warranty conditions vary by equipment.

Diagnostic Tools — Maintenance Pro

Electronic control system needs quick on-site solutions, apart from mechanical repairs. Hitachi's Maintenance Pro can diagnose machine failures in a short time by plugging a PC into a failed machine.

Technical Training

On-site servicing matters despite locations to keep the machine at peak performance and reduce downtime. Technical Training Center (TTC), located in Japan, educates and trains service technicians and service support personnel coming from Hitachi dealers and factories on the globe according to the international training programs.



ConSite

ConSite is an automatic Data Report Service that sends a monthly e-mail summarising the information from Global e-Service for each of your Hitachi machines.

Available in more than 30 languages, ConSite includes a detailed analysis of the operational data, ratios and hours. This Monthly Report is also stored on the Owner's Site for ease of reference.





A remote fleet monitoring system to improve overall performance

ConSite

Our ConSite Data Report Service sends you a monthly e-mail to summarise the information available on Global e-Service for each of your Hitachi machines. It includes a detailed analysis of operational data, ratios and hours, so you can see how productive and efficient your machines have been in the past month. All the information from the report is stored in the Owner's Site as well, for easy reference.

Further into the ConSite Report, you'll see non-operation and swing efficiency ratings and ratios. These compare the machine's performance against the same model class from all Hitachi owners in your region.

The monthly and total number of hours are divided for front, swing, travel and attachment operations. This will help you to determine the actual usage of your machine and maintenance planning. The monthly analysis of these variables is compared to the total lifetime of the machine in a user-friendly chart. A line graph shows the actual and projected number of hours, which helps you to manage maintenance requirements.

ConSite can also help you in the unlikely event of a fault. It will send you and your authorised Hitachi dealer an Emergency Alarm Report, so you can both respond quickly in order to minimise unscheduled downtime.

We created ConSite to improve your business operations, and enable you to analyze the productivity and efficiency of your equipment. The information it provides on machine usage is intended to help you with maintenance planning and also promotes proactive support from your dealer. Ultimately, it provides you with confidence in your Hitachi construction equipment and peace of mind to focus on other areas of your business.

Owner's Site

You can find out all you need to know about your fleet of Hitachi construction machinery in the field from the comfort of your home or office, thanks to Owner's Site. This online management tool, available at www.globaleservice.com, is user-friendly and offers extensive and detailed information on your Hitachi Zaxis Excavators and ZW Wheel Loaders.

The data is displayed in a flexible layout, so you can create machine groups per job site or select relevant information, depending on your requirements. As every project is different, you can customize the Owner's Site Dashboard to view data quickly and easily.



Scan this code for our ConSite function explanation & case study video



Key Features

- Check each of your machines from your office 24/7
- Have a remote insight into fuel consumption
- Check the current and previous locations and movements of your machine(s)
- See maintenance status and items due for renewal on each of your machines
- Receive e-mail notifications for any machine alerts, unexpected movements and so on

SPECIFICATIONS

Model Isuzu GI-4HK1X Type 4-cycle water-cooled, direct injection Aspiration Turbocharged, intercooled No. of cylinders 4 Rated power ISO 14396 120 kW (161 HP) at 2 000 min-1 (rpm) ISO 9249, net 113 kW (152 HP) at 2 000 min-1 (rpm) SAE J1349, net 113 kW (152 HP) at 2 000 min⁻¹ (rpm) Maximum torque 638 Nm (65 kgfm) at 1 500 min⁻¹ (rpm) Piston displacement .. 5.193 L Bore and stroke 115 mm x 125 mm Batteries 2 x 12 V / 88 Ah

HYDRAULIC SYSTEM

Hydraulic Pumps

Main pumps 2 variable displacement axial piston pumps Maximum oil flow .. 2 x 169 L/min Pilot pump 1 gear pump Maximum oil flow .. 50 L / min Steering pump 1 gear pump Maximum oil flow .. 29 L/min

Hydraulic Motors

Travel	1 variable displacement axial piston motors
Swina	1 axial piston motor

Relief Valve Settings

Implement circuit	34.3 MPa (350 kgf / cm ²)
Swing circuit	33.4 MPa (341 kgf / cm ²)
Travel circuit	34.8 MPa (355 kgf / cm ²)
Pilot circuit	3.9 MPa (40 kgf / cm ²)
Power boost	36.3 MPa (370 kgf / cm ²)

Hydraulic Cylinders

	Quantity	Bore	Rod diameter
Boom	2	120 mm	85 mm
Arm	1	125 mm	90 mm
Bucket	1	105 mm	75 mm

UPPERSTRUCTURE

Revolving Frame

D-section frame for resistance to deformation.

Axial piston motor with planetary reduction gear is bathed in oil. Swing circle is single-row. Swing parking brake is spring-set/hydraulic-released disc type.

Swing speed 12.2 min⁻¹ (rpm) Swing torque 53.3 kNm (5 440 kgfm)

Operator's Cab

Independent spacious cab, 1 005 mm wide by 1 675 mm high, conforming to ISO* Standards.

UNDERCARRIAGE

Wheeled type undercarriage. The frame is of welded, stress-relieved

Drive system: 2 speed power shift transmission and variable displacement axial piston type travel motor.

Travel speed (forward and reverse)

Creeper speed range 0 to 2.6 km / h Low speed range 0 to 8.6 km/h High speed range 0 to 35 km / h Maximum traction force 102 kN (10 350 kgf) Min. turning radius 6 800 mm

Axle:

All-wheel drive.

The front axle can be locked hydraulically in any position.

Oscillating front axle ± 7°

SERVICE REFILL CAPACITIES

Brakes system:

Maintenance free wet-disc brakes on axle are standard. Fully hydraulic service brake system.

Fuel tank	290.0 l
Engine coolant	
Engine oil	23.0 L
Swing device	6.2 l
Transmission	2.5 l
Front differential gear	9.5 L
Rear differential gear	14.0 L
Hub reduction gear	0.051
Enable to the	0 0 5 1

Hydraulic oil tank

WEIGHTS

Operating Weight

Arm length	Stabilization	kg				
	Rear Blade	18 100				
2.26 m	Rear Outrigger	18 500				
2.20 111	Outrigger and Blade	19 400				
	Front and Rear Outrigger	19 800				
	Rear Blade	18 200				
2.71 m	Rear Outrigger	18 500				
2.71111	Outrigger and Blade	19 500				
	Front and Rear Outrigger	19 800				

Including 0.70 m³ (ISO heaped), bucket weight (600 kg) and counterweight (4 000 kg).

BUCKET AND ARM DIGGING FORCE

Aveclenath	ZAXIS 190W-5A					
Arm length	2.26 m	2.71 m				
Bucket digging force* ISO	123 kN (12	2 500 kgf)				
Bucket digging force* SAE : PCSA	107 kN (10	0 900 kgf)				
Arm crowd force* ISO	105 kN (10 700 kgf)	91 kN (9 300 kgf)				
Arm crowd force* SAE : PCSA	100 kN (10 200 kgf)	87 kN (8 900 kgf)				

^{*} At power boost

BACKHOE ATTACHMENTS

Boom and arms are of welded, box-section design. 2.26 m, 2.71 m and 3.21 m arms are available. Bucket is of all-welded, high-strength steel structure.

Buckets

Capac	city	Width				Recommendation				
SAE, PCSA heaped	CECE heaped	Without side cutters	With side cutters	No. of teeth	Weight	2.26 m arm	2.71 m arm	3.21 m arm		
0.70 m ³	0.60 m ³	900 mm	1 010 mm	4	610 kg	0	©	0		
0.80 m ³	0.70 m ³	1 030 mm	1 140 mm	5	670 kg	0	0			

O Suitable for materials with density of 1 800 kg/m³ or less Suitable for materials with density of 1 600 kg/m³ or less

18 19

..... 100.0 L

^{*} International Organization for Standardization

[☐] Suitable for materials with density of 1 100 kg/m³ or less

SPECIFICATIONS

DIMENSIONS С FRONT BLADE AND REAR OUTRIGGER FRONT AND REAR OUTRIGGER Μ REAR BLADE R

DIMENSIONS

Unit : mm

			Un									
		Rear BL	Rear O/R	Front BL Rear O/R	Front O/R Rear BL	Front and Rear O/R						
А	Overall length (with monoblock boom)											
	2.26 m arm		9 000									
	2.71 m arm		8 980									
В	Overall length (with monoblock boom)											
	2.26 m arm			3 150								
	2.71 m arm			3 130* (3 120: Boom heigh	t)							
С	Rear-end swing radius			2 320								
D	Engine cover height			2 570								
Е	Counterweight clearance			1 235								
F	Overall width of upper structure			2 450								
G	Overall height of cabin			3 130								
Н	Overall width tires			2 550								
J	Min. ground clearance			350								
K	Wheel base			2 650								
L	Swing-centre to rear axle			1 150								
М	Front overhang	1 (020	1 360	1;	380						
N	Rear overhang	1 065	1	085	1 065	1 085						
0	Max. blade lower	220	-	2	20	-						
Р	Height of blade	590	-	5	90	-						
Q	Max. blade raise	370	-	3	70	-						
R	Overall width of blade	2 530	-	2	530	-						
S	Over width of O/R retract	-		2	470							
Т	Overall width O/R extend	-		3 -	440							

Transportation dimensions are A, B, H. *Cabin Height.

SPECIFICATIONS

WORKING RANGES meter 11 Е 10 9 8 7 6 5 4 D 3 2 0 -Ground Line A' 2 B' 3 B 5 6 2.5 m 9 13 12 11 10 9 8 7 6 5 4 3 2 1 0 meter

		Unit: mm
	ZAXIS ·	190W-5A
Arm length	2.26 m	2.71 m
A Max. digging reach	9 220	9 580
A' Max. digging reach (on ground)	9 040	9 400
B Max. digging depth	5 390	5 830
B' Max. digging depth (2.5 m level)	5 180	5 640
C Max. cutting height	9 160	9 250
D Max. dumping height	6 340	6 450
D' Min. dumping height	2 990	2 530
E Min. swing radius	3 510	3 480
F Max. vertical wall digging depth	4 810	5 260

MEMO	

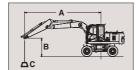
LIFTING CAPACITIES (Without Bucket)

ZX190W-5A with 2.26 m ARM

Metric measure

- Notes: 1. Ratings are based on ISO 10567.
 - 2. Lifting capacity does not exceed 75% of tipping load with the machine on firm,
 - level ground or 87% full hydraulic capacity.
 - 3. The load point is the center-line of the bucket pivot mounting pin on the arm.
 - 4. *Indicates load limited by hydraulic capacity.
 - Each value with Rear blade up over the Front-axle side and each value with Rear blade down over the Rear-axle side respectively, and value in optimal position with positioning cylinder.
 - 6.0 m = Ground

For lifting capacities, subtract bucket and quick hitch weight from lifting capacities without bucket.



A: Load radius
B: Load point height
C: Lifting capacity

Rating over-front Rating over-side or 360 degrees Unit

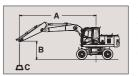
								U ^K	ating over-from	orit U	Rating over-	310E 01 300	ucyiets	Unit : kg
		Load radius 1.5 m 3.0 m 4.5 m 6.0 m 7.5 m							m	At max. reach				
	Stabilization	ů		3.0		4.0		6.0		, ,		ů		meter
	Rear blade up	•		•		•		•		•	<u> </u>	•		
	Rear blade down													
	Rear outrigger down													1
7.5 m	Front outrigger and rear blade down													
	Front blade and rear outrigger down													1
	4 outrigger down													
	Rear blade up							5 030	3 060			4 450	2 700	
6.0 m	Rear blade down							*5 800	3 440			*4 470	3 040	
	Rear outrigger down							*5 800	4 060			*4 470	3 590	6.449
6.0 m	Front outrigger and rear blade down							*5 800	5 020			*4 470	4 440	0.449
	Front blade and rear outrigger down							*5 800	5 230			*4 470	*4 470	
	4 outrigger down							*5 800	*5 800			*4 470	*4 470	
	Rear blade up					*7 500	4 580	4 920	2 970			3 640	2 180	
4.5 m	Rear blade down					*7 500	5 180	*6 170	3 340			*4 390	2 460	
	Rear outrigger down					*7 500	6 160	*6 170	3 960			*4 390	2 930	7.238
	Front outrigger and rear blade down					*7 500	*7 500	*6 170	4 910			*4 390	3 640	1.200
	Front blade and rear outrigger down					*7 500	*7 500	*6 170	5 120			*4 390	3 800	
	4 outrigger down					*7 500	*7 500	*6 170	5 930			*4 390	*4 390	
	Rear blade up					7 310	4 160	4 730	2 790	3 370	1 990	3 270	1 930	7.648
	Rear blade down					*8 900	4 750	*6 710	3 170	5 480	2 260	*4 530	2 190	
3.0 m	Rear outrigger down					*8 900	5 710	6 510	3 770	4 570	2 700	4 430	2 620	
	Front outrigger and rear blade down					*8 900	7 240	*6 710	4 720	*5 490	3 380	*4 530	3 280	
	Front blade and rear outrigger down					*8 900	7 600	*6 710	4 930	5 090	3 530	*4 530	3 420	
	4 outrigger down					*8 900	*8 900	*6 710	5 730	5 310	4 080	*4 530	3 960	
	Rear blade up					6 900	3 820	4 540	2 630	3 290	1 920	3 150	1 830	
	Rear blade down					*9 820	4 390	*7 150	3 000	5 400	2 190	*4 910	2 090	
1.5 m	Rear outrigger down					*9 820	5 340	6 300	3 600	4 480	2 630	4 270	2 510	7.741
	Front outrigger and rear blade down					*9 820	6 840	*7 150	4 530	*5 690	3 300	*4 910	3 150	4
	Front blade and rear outrigger down					*9 820	7 200	7 020	4 740	5 010	3 450	4 780	3 300	
	4 outrigger down					*9 820	8 550	*7 150	5 540	5 230	4 000	*4 910	3 820	-
	Rear blade up					6 730	3 670	4 420	2 520	3 250	1 870	3 230	1 870	
	Rear blade down					*9 740 *9 740	4 240 5 180	*7 200	2 890 3 480	5 340 4 430	2 140 2 580	5 310 4 410	2 130 2 570	1
0 m	Rear outrigger down						6 670	6 170	4 410	*5 490	3 250	*5 450	3 240	7.529
	Front outrigger and rear blade down					*9 740 *9 740	7 030	6 890	4 620	4 960	3 400	4 930	3 380	1
	Front blade and rear outrigger down 4 outrigger down					*9 740	8 360	7 190	5 410	5 170	3 950	5 150	3 930	
	Rear blade up			*8 590	6 720	6710	3 660	4 390	2 490	0 170	0 300	3 580	2 060	_
	Rear blade down			*8 590	7 920	*8 840	4 230	*6 630	2 860			*5 320	2 360	
	Rear outrigger down			*8 590	*8 590	*8 840	5 160	6 140	3 450			4 910	2 840	1
-1.5 m				*8 590	*8 590	*8 840	6 660	*6 630	4 380			*5 320	3 580	6.984
	Front blade and rear outrigger down			*8 590	*8 590	*8 840	7 010	*6 630	4 600			*5 320	3 750	1
	4 outrigger down			*8 590	*8 590	*8 840	8 350	*6 630	5 380			*5 320	4 360	
	Rear blade up			*8 770	6 870	6 820	3 750	4 480	2 570			4 470	2 570	
	Rear blade down			*8 770	8 080	*7 030	4 320	*4 930	2 940			*4 910	2 940	
	Rear outrigger down			*8 770	*8 770	*7 030	5 260	*4 930	3 540			*4 910	3 530	0040
-3.0 m	Front outrigger and rear blade down			*8 770	*8 770	*7 030	6 760	*4 930	4 480			*4 910	4 460	6.012
	Front blade and rear outrigger down			*8 770	*8 770	*7 030	*7 030	*4 930	4 690			*4 910	4 680	1
	4 outrigger down			*8 770	*8 770	*7 030	*7 030	*4 930	*4 930			*4 910	*4 910	
-	Rear blade up													
	Rear blade down													
4 =	Rear outrigger down													
-4.5 m	Front outrigger and rear blade down													
	Front blade and rear outrigger down													
	4 outrigger down													1

ZX190W-5A with 2.26 m ARM

Metric measure

- Notes: 1. Ratings are based on ISO 10567.
 - 2. Lifting capacity does not exceed 75% of tipping load with the machine on firm,
 - level ground or 87% full hydraulic capacity.
 - 3. The load point is the center-line of the bucket pivot mounting pin on the arm.
 - 4. *Indicates load limited by hydraulic capacity.
 - Each value with Rear blade up over the Front-axle side and each value with Rear blade down over the Rear-axle side respectively, and value in optimal position with positioning cylinder.
 - 6. 0 m = Ground

For lifting capacities, subtract bucket and quick hitch weight from lifting capacities without bucket.



A: Load radiusB: Load point heightC: Lifting capacity

Rating over-front	Rating over-side or 360 degrees	Unit : kg

						Load	radius					٨٠	may roach	
	Stabilization	1.5	5 m	3.0) m	4.5	5 m	6.0) m	7.5	5 m	IA AT	At max. reach	
	Otabilization	ů		ů	-	ů		ů	-	ů		ů		meter
	Rear blade up													
	Rear blade down													
	Rear outrigger down													
7.5 m	Front outrigger and rear blade down													
	Front blade and rear outrigger down													
	4 outrigger down													
	Rear blade up							*4 940	3 110			*3 400	2 450	
	Rear blade down							*4 940	3 500			*3 400	2 760	
6.0 m	Rear outrigger down							*4 940	4 110			*3 400	3 260	6.879
	Front outrigger and rear blade down							*4 940	*4 940			*3 400	*3 400	0.0.0
	Front blade and rear outrigger down							*4 940	*4 940			*3 400	*3 400	
	4 outrigger down							*4 940	*4 940			*3 400	*3 400	4
	Rear blade up					*6 950	4 680	4 960	3 000	3 460	2 070	3 360	2 000	
	Rear blade down					*6 950	5 280	*5 840	3 380	*3 850	2 340	*3 370	2 270	4
4.5 m	Rear outrigger down					*6 950	6 270	*5 840	3 990	*3 850	2 780	*3 370	2 700	7.622
	Front outrigger and rear blade down					*6 950	*6 950	*5 840	4 950	*3 850	3 460	*3 370	3 370	4
	Front blade and rear outrigger down					*6 950	*6 950	*5 840	5 170	*3 850	3 610	*3 370	*3 370	
	4 outrigger down					*6 950	*6 950	*5 840	*5 840	*3 850	*3 850	*3 370	*3 370	
	Rear blade up					7 410	4 250	4 760	2 820	3 380	1 990	3 040	1 780	
	Rear blade down					*8 430 *8 430	4 840 5 800	*6 450 *6 450	3 190 3 800	*5 390 4 580	2 270 2 710	*3 530 *3 530	2 030	4
3.0 m	Rear outrigger down					*8 430	7 340	*6 450	4 750	*5 390	3 380	*3 530	3 050	8.012
	Front outrigger and rear blade down					*8 430	7 710	*6 450	4 960	5 100	3 530	*3 530	3 190	4
	Front blade and rear outrigger down 4 outrigger down					*8 430	*8 430	*6 450	5 760	5 320	4 090	*3 530	*3 530	
	Rear blade up					6 960	3 860	4 550	2 630	3 280	1 910	2 930	1 690	
	Rear blade down					*9 580	4 430	*6 990	3 000	5 390	2 180	*3 790	1 940	
	Rear outrigger down					*9 580	5 380	6 320	3 600	4 480	2 620	*3 790	2 330	1
1.5 m	Front outrigger and rear blade down					*9 580	6 890	*6 990	4 540	*5 610	3 290	*3 790	2 940	8.100
	Front blade and rear outrigger down					*9 580	7 250	*6 990	4 750	5 000	3 440	*3 790	3 070	
	4 outrigger down					*9 580	8 610	*6 990	5 550	5 220	3 990	*3 790	3 560	
	Rear blade up					6 710	3 650	4 440	2 500	3 210	1 840	2 990	1 710	
	Rear blade down					*9 820	4 220	*7 190	2 860	5 310	2 110	*4 320	1 970	
	Rear outrigger down					*9 820	5 160	6 150	3 460	4 400	2 550	4 080	2 370	1
0 m	Front outrigger and rear blade down					*9 820	6 660	*7 190	4 390	*5 580	3 220	*4 320	3 000	7.898
	Front blade and rear outrigger down					*9 820	7 010	6 870	4 610	4 930	3 370	*4 320	3 140	1
	4 outrigger down					*9 820	8 350	7 170	5 400	5 140	3 920	*4 320	3 650	
	Rear blade up			*8 430	6 570	6 650	3 600	4 340	2 440			3 270	1 870	
	Rear blade down			*8 430	7 760	*9 180	4 170	*6 830	2 810			*5 160	2 140	
	Rear outrigger down			*8 430	*8 430	*9 180	5 100	6 090	3 410			4 490	2 590	7 000
-1.5 m	Front outrigger and rear blade down			*8 430	*8 430	*9 180	6 600	*6 830	4 340			*5 160	3 280	7.382
	Front blade and rear outrigger down			*8 430	*8 430	*9 180	6 950	6 810	4 550			5 020	3 430	1
	4 outrigger down			*8 430	*8 430	*9 180	8 290	*6 830	5 340			*5 160	3 990	
-3.0 m	Rear blade up			*10 09	6 710	6 720	3 660	4 390	2 480			3 960	2 260	
	Rear blade down			*10 09	7 910	*7 670	4 230	*5 620	2 850			*4 930	2 590	
	Rear outrigger down			*10 09	9 980	*7 670	5 170	*5 620	3 450			*4 930	3 130	6.472
	Front outrigger and rear blade down			*10 09	*10 09	*7 670	6 660	*5 620	4 380			*4 930	3 960	0.472
	Front blade and rear outrigger down			*10 09	*10 09	*7 670	7 020	*5 620	4 590			*4 930	4 150	
	4 outrigger down			*10 09	*10 09	*7 670	*7 670	*5 620	5 380			*4 930	4 850	
	Rear blade up													
	Rear blade down													4
-15 m	Rear outrigger down													
-4.5 m	Front outrigger and rear blade down													4
	Front blade and rear outrigger down													
	4 outrigger down													

Standard and optional equipment may vary by country, so please consult your Hitachi dealer for details.

Statiluatu equipitietti O . Optional equipitietti	•	: Standard equipment	 Optional equipment
---	---	----------------------	--

ENGINE	
Air cleaner double filters	•
Auto idle system	•
Cartridge-type engine oil filter	•
Cartridge-type fuel main filter	•
Cartridge-type fuel pre-filter with water separator	•
Cold fuel resistance valve	•
Dry-type air filter with evacuator valve (with air filter restriction indicator)	•
Dust-proof indoor net	•
ECO / PWR mode control	•
Electrical fuel feed pump	•
Engine oil drain coupler	•
Engine warm-up device	•
Fan guard	•
Fuel cooler	•
Isolation-mounted engine	•
Maintenance free pre-cleaner	0
Radiator expansion tank	•
Radiator, oil cooler and intercooler	•

HYDRAULIC SYSTEM	
Auto power lift	•
Control valve with main relief valve	•
Extra port for control valve	•
Full-flow filter	•
Hydraulic tank (with restriction indicator)	0
Pilot filter	•
Power boost	•
Shockless valve in pilot circuit	•
Steering filter	•
Suction filter	•
Swing dampener valve	•
Work mode selector	•

Staridard equipment O	ptional equipment
CAB	
All-weather sound suppressed steel cab	•
AM-FM radio	•
Ashtray	•
Auto control air conditioner	•
AUX. terminal and storage	0
CAB (Center pillar reinforced structure)	•
Drink holder with hot & cool function	•
Electric double horn	•
Engine shut-off switch	•
Evacuation hammer	•
Floor mat	•
Footrest	•
Front window washer	•
Hot & cool box	•
Intermittent windshield wipers	•
Key cylinder light	•
LED room light with door courtesy	•
Pilot control shut-off lever	•
Rain guard	0
Rear tray	•
Retractable seat belt	•
ROPS (ISO12117-2) compliant cab	0
Rubber radio antenna	•
Seat adjustment part : backrest, armrest, height and angle, slide forward / back	•
Seat : mechanical suspension seat	•
Short wrist control levers (Slim type)	•
Sun visor (front window)	0
Windows on front, upper, lower and left side can be openend	•
2 speakers	•
4 fluid-filled elastic mounts	•
12 V power outlet	0
24 V cigarette lighter	•

Standard and optional equipment may vary by country, so please consult your Hitachi dealer for details.

• : Standard equipment O : Optional equipment

MONITOR SYSTEM	
Alarm buzzers: overheat, engine oil pressure	•
Alarms: overheat, engine warning, engine oil pressure, alternator, minimum fuel level, hydraulic filter restriction, air filter restriction, work mode,etc	•
Display of meters: Speedometer, Tachometer, Trip meter, water temperature, hour, fuel rate, clock	•
Other displays: work mode, auto-idle, glow, rearview monitor, operating conditions, etc	•
32 languages selection	•

LIGHTS	
Additional boom light with cover	0
Additional cab roof front lights	0
Additional cab roof rear lights	0
Brake lamps	•
Clearance lamps	•
Hazard lamps	•
Licence lamp	0
Rotating lamp	0
Turn signal lamps	•
Working lights	•
2 head lights	•

UPPER STRUCTURE	
Batteries 2 x 88 Ah	•
Battery disconnect switch	•
Electric fuel refilling pump with auto stop and filter	0
Fuel level float	•
Hydraulic oil level gauge	•
Lockable fuel refilling cap	•
Lockable machine covers	•
Rear view camera	0
Rear view mirror (right & left side)	•
Side view camera	0
Skid-resistant plates and handrails	•
Swing parking brake	•
Undercover	•
4 000 kg counterweight	•

UNDERCARRIAGE	
Clamshell bracket	0
Front cover	0
Front dozer blade + rear outrigger	0
Front outrigger + rear dozer blade	0
Front outrigger + rear outrigger	0
Parking brake	•
Rear dozer blade	0
Rear outrigger	0
Right toolbox	0
Tire spacer	•
Toolbox: left chassis	•
Traction types pattern tires (10.00-20 16 PR)	•
4 tie down hooks	•
	*

FRONT ATTACHMENTS	
Casted bucket link A	•
Centralized lubrication system	•
Dirt seal on all bucket pins	•
Flanged pin	•
HN bushing	•
Reinforced link B	0
Reinforced resin thrust plate	•
WC (tungsten-carbide) thermal spraying	•

ATTACHMENTS	
Accessories for 2 speed selector	0
Attachment basic piping	0
Breaker and crusher piping	0
HSB Parts for breaker and crusher	0
Pilot accumulator	•

MISCELLANEOUS	
Global e-Service	•
Onboard information controller	•
Standard tool kit	•
Travel direction mark on chassis frame	•



SOLID FOUNDATIONS

Hitachi Construction Machinery Co., Ltd. (HCM) has developed a comprehensive line-up of reliable construction equipment using its vast expertise and sharing the advanced technological capabilities of the Hitachi group.

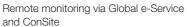
Founded in 1970 as a Hitachi, Ltd. subsidiary, HCM has become one of the world's largest construction equipment suppliers. A pioneer in producing hydraulic excavators (from one-tonne minis to 800-tonne mining machines), HCM also manufactures wheel loaders, rigid dump trucks, crawler cranes and special application machines.

Suitable for a wide range of industries, Hitachi construction machinery helps to create infrastructure for safe and comfortable living, and in the development of natural resources. It can also be used to support disaster relief efforts, particularly the ASTACO – a unique twin arm excavator specially developed for complex and delicate operations.

Incorporating advanced technology, Hitachi construction machinery benefits from synergies with other Hitachi, Ltd. companies. In the AC-3 range of dump trucks, for example, the AC drive system and the autonomous haulage system (AHS) have been developed to improve safety and efficiency in mines around the world. A further example is the remote monitoring systems available for Hitachi Zaxis excavators and ZW wheel loaders, developed to optimise performance.









AC drive technology enhances efficiency

MEMO

_
_
_
_
_
_
_
_
_
_



Hitachi Environmental Vision 2050

Our Environmental Vision envisions a low-carbon society; a resource efficient society; a harmonized society with nature. To achieve such a sustainable society, we have established a set of long-term environmental targets called Hitachi Environmental Innovation 2050.

Reducing Environmental Impact by New ZAXIS

Hitachi makes a green way to cut carbon emissions for global warming prevention according to LCA*. New ZAXIS utilizes lots of technological advances, including the new ECO mode, and Isochronous Control. Hitachi has long been committed to recycling of components, such as aluminum parts in radiators and oil cooler. Resin parts are marked for recycling.

*Life Cycle Assessment – ISO 14040



These specifications are subject to change without notice.

Illustrations and photos show the standard models, and may or may not include optional equipment, accessories, and all standard equipment with some differences in color and features.

Before use, read and understand the Operator's Manual for proper operation.

Hitachi Construction Machinery Co., Ltd. www.hitachicm.com

KS-EN401S 22.01 (KA / IK,MT₂)