### SCX1200-3

### General dimensions Units: mm ( ) is with optional counter weight self-assembly unit mounted 1350 R4950(R5150) 900 15000-75000 R4950(R5150) 4015(4130) 2450 1600 (1505) 1350 470 6840 965 7935 6365

### Specifications

- M. J. I				CCV1200.2		
Model			SCX1200-3			
Application			Liftcrane	Luffing towercrane	Clamshell	
Max. lifting capacity t × m			120 × 5.0	35 × 9.3	-	
Basic boom length m			15	_	15	
Max. boom length m			75	_	27	
Crane jib length m			10~28	_	_	
Boom + crane jib length m			63 + 28	_	—	
Tower length m			-	30.35~51.35	_	
Tower jib length m			_	24~45	_	
Tower + jib	length	m	_	51.35 + 45	_	
Rope line speeds (*1)	Front/rear main drum (rated with 12 t load)	m / min	110 (45)	110 (45)	64 Support and opening/ closing wire rope speed	
	3 <sup>rd</sup> winch (rated with 12 t	load) m/min	95 (30)		-	
	Tower jib hoist drum	m / min	-	55	-	
	Boom hoist drum m / min		44			
Swing speed min <sup>-1</sup> (rpm)			1.7 (1.7)			
Travel speed high/low(*2) km/h			1.5 / 0.9			
Gradeability % ( °)			30 (17)			
Bucket capacity m <sup>3</sup>			_	_	2.5	
Allowable gross weight t			_	_	10	
Max. digging depth m		_	_	36		
Engine	Make & model		Isuzu 6HK1 (Stage III A / Tier 3)			
5	Rated output kW/min <sup>-1</sup> (PS/rpm)		200.6/1,850 (272/1,850)			
Ground contact pressure kPa (kgf/cm <sup>2</sup> )		91 (0.92)	102 (1.04)	93 (0.95)		
		. 5 ,	w/basic boom, 120 t hook block	Max. tower + tower jib length	w/basic boom, 2.5 m³ bucket	
Operating weight t			122	137	125	
			w/basic boom, 120 t hook block	Max. tower + tower jib length	w/basic boom, 2.5 m³ bucket	

Notes: 1. Rope line speeds vary under load and operating conditions (\*1). 2. Travel speed is based on flat, level and firm supporting surface with no load and 15 m basic boom (\*2).

We are constantly improving our products and therefore reserve the right to change designs and specifications without notice.
Units in this catalog are shown under International System of Units (SI). The figures in parenthesis are under the older British Gravitational System of Units.
Illustrations may include optional equipment and accessories, and may not include all standard equipment.
Standard equipment and accessories may vary by country and region.

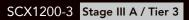
Sumitomo Heavy Industries Construction Cranes Co., Ltd. has been abbreviated as "HSC" throughout this catalog. "HSC CRANES" is a brand of Sumitomo Heavy Industries Construction Cranes Co., Ltd.


Address inquiries to :

Sumitomo Heavy Industries Construction Cranes Co., Ltd.

9-3, Higashi-Ueno 6-chome, Taito-ku, Tokyo 110-0015, Japan Phone: 81-3-3845-1387 Facsimile: 81-3-3845-1394 https://www.hsc-cranes.com











# LIFT THE WORLD.

The goal was to make valuable contributions in various fields around the world. To achieve this, HSC created a whole new benchmark for crawler cranes. With outstanding workability and high-precision operation, these cranes have the potential to increase efficiency of transportation and assembly. The new benchmark has been widely improved - from an environmentally-friendly design and great fuel economy, through to the latest in safety and reliability. Performance that provides comfortable operation to generate value in the lifting world. Behold the "SCX1200-3" making its global mark for a new generation. This new benchmark is set to take the world, business, and even the future, to all new highs.



CONSCIENCIAL SECTION SE



# SCX1200-3 PERFORMANCE

### Precision and workability to transform any work site.

Introducing a new generation of crane that for ideal workability and performance to suit any work site. The SCX1200-3 offers users unprecedented work precision and efficiency, and more than ample power for any job. Be in control of a crane that takes performance to new levels, with an uncompromised approach to work.



### All-new powerful winch



pull winch (rope  $_{\Phi}26$  mm) has been increased by 8% to increase scope for lifting heavy loads with line-speed 45m/min, and provide better capability for simultaneous movements. Combined with a new brake\* that offers better operating feel, the crane delivers simply outstanding workability. \* Optional extra

### 3<sup>rd</sup> winch OPTION

The 3<sup>rd</sup> winch has a new multiple wet-disc type brake with a 12 t-rated line pull winch and large winding capacity 220 m long rope. A  $_{\varphi}2500\text{-}3000$  class casing driver can also be handled.

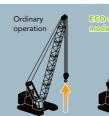
### A high-rigidity boom for the toughest jobs

Both the boom foot width and boom width, as well as the bracing strength, have been increased to improve the strength of the boom itself. This helps to deliver advanced stability during work, to reduce side deflection and twisting throughout the front of the crane, and to make positioning loads quicker. A mast system has been employed to improve operating response.

	SCX1200-3	Current model
Boom foot width (mm)	1350 +2	50 1100
Boom width (mm)	2000 +1	50 1850
Bracing section area (mm²)	+9%	Base
Boom tip deflection*	-17%	Base

\* Test values obtained with in-house assessments

S



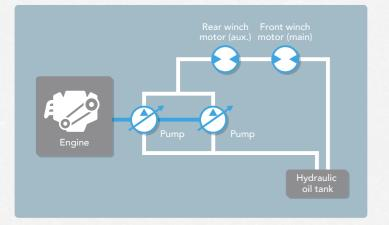
### Eco winch mode with high-speed winching and low-fuel consumption

Also included is a new Eco winch mode, which allows high line speeds under light loads without having to increase the engine speed (low rpm). This mode delivers outstanding workability in situations such as high-elevation construction sites and multiple rope hanging operations and also limits fuel consumption and noise as engine speed can be kept at a minimum.

### SCX1200-3 CONTROL

### High-precision, exactly as intended. A level of control available to all.

Flexible operation and performance makes the crane truly shine during heavy lifting or precision jobs. The crane has been designed so that it can be operated by anyone, exactly as they intend to, instead of relying on the operator's level of experience or skill. Outstanding usability has been the key behind development, and can be experienced at your work site, wherever in the world that may be.



# Control dials


Fine speed control dials for operations such as hoisting, lowering, swinging and boom hoisting are positioned in a central location on the left side console. Operations can be adjusted at will to suit the particular job.

### Combined hydraulic circuits

The hydraulic system uses HSC's own unique combined hydraulic circuit. By increasing and optimizing the pump pressure through the use of a mixed circuit to control the hydraulic oil from two hydraulic pumps, the sense of operability in traveling, hoisting/lowering, swing and boom hoisting can be enhanced. Even for multiplex operations, the latest hydraulic control system is able to support all tasks efficiently through priority control matching the needs. This helps to achieve a sense of operability that matches the intent of the operator.


### Swing neutral brake

Switches for swing free/swing brake when the control lever is in the neutral position have been installed. When the swing lever is in the neutral position, the operator may choose between free or brake depending on the work and personal preferences.



### New multiple wet-disc type brake with improved control feel **OPTION**

The optional brake uses a new multiple wet-disc type that offers better control. A hanging brake pedal gives the operator smooth and precise response. Reliable braking performance is now a reality even under high loads, all while minimizing disc temperature. The system can even be used for heavy digging and foundation work that utilizes free-fall operation\*.



Swing brake operation pedal OPTION

A swing brake operation pedal has been employed to ensure precise swing control under strong-wind situations. This maintains a high level of control when swinging the cab around, even on the harshest of work sites.

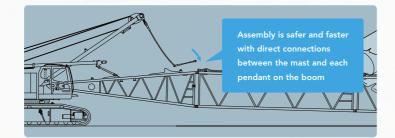




### SCX1200-3 TRANSPORTABILITY

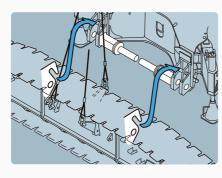
# Speedy and smart. Exceptional transportability and assembly guarantees better results.

The crane represents exceptional value when transporting it between sites. Performance has been retained while offering a design that allows efficient transportation, assembly and disassembly. This level of transportation and assembly combine to drastically improve efficiency on any work site.



### Redefining the assembly and disassembly process with the mast system.

The use of a mast system that allows the entire mast to be lowered with the upper spreader structure drastically improves pendant joint work and the boom assembly process. Other features such as similarly shaped counter weight make assembly and disassembly processes easier, while labor-saving hydraulic hose connections and safe operation mean the crane is an all-round winner when it comes to assembly.



### Hook-on and joint pin design for the crawler side frame assembling

The crawler side frame can be mounted with a side frame joint pin removal cylinder that improve assembly and disassembly immensely. The design also ensures safer work.



Designed

assembly

for ease of

transportation and

### Quick Draw for efficient assembly and disassembly

Quick Draw is available that allows self-installing/removal of heavy crawler side frames. This feature allows assembly with smaller helper cranes handling the counter weights (up to 9 t). Other assembly procedures can be conducted at the same time, which further increases assembly efficiency.

#### Counter weight self-assembly unit OPTION

A counter weight self-assembly unit has also been installed to make self-assembly easier, and to save time. Note) When the counter weight self-assembly unit has been installed, the shape of he counter weight differs to the standard specification. The rear end swing radius of the crane

lso increases, so extra care must be taken wher

operating the crane.

Grou press

[Transportation] • Crane can be loaded directly on the trailer without wooden blocks • Lashing lugs during transportation • Storage lugs for hydraulic hoses of traveling device • Lugs for boom lifting

[Assembly] 
Multi-assembly stage monitoring system
Boom foot pin positioning guide
Target-type back stop
Boom foot pin removal/installation cylinder
Hydraulic shoe tension unit
CENON [Other] • Remote control box storage for jack with car body

A reduction counter weight specification is available as an optional extra to provide added flexibility for a diverse range of worksites, including high locations and within tight internal areas where operating weight is limited or restricted (with counter weight detector).

Coun Total weigł

### A width suited to trailers results in transportation cost savings

The crane is less than 3 m wide and weighs less than 30 t, which makes it easier to load on to trailers. This in turn helps to reduce costs related to transportation. A swing cab mechanism has also been employed to increase the boom foot width further, for more reliable crane operation and exceptional ease of transportation.

#### Reduction counter weight specification OPTION

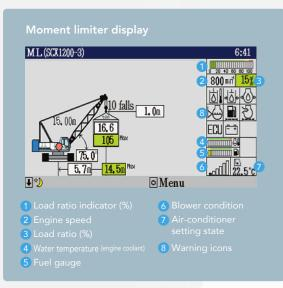
ter weight				
operating nt	122 t	114 t	106 t	98 t
nd contact ure	91 kPa	84.6 kPa	78.6 kPa	72.8 kPa

Note: Reduction counter weight specifications are configured to suit crane specifications excluding the crane jib

### SCX1200-3 SAFETY

# Reliable and precise lifting with advanced safety features.

Improving safety should come first and foremost. A simple, easy-to-view interface has been designed to ensure that information is provided to the operator in the most reliable way possible. Various accident prevention measures and multiple redundant safety devices have also been included to provide comfort for the operator. Rest assured that your work is safe, backed with a full complement of advanced safety equipment.




### Moment limiter with large screen display

A large screen display has been used offering excellent visibility and field of view of any job. A host of items can be shown, while a simple display layout ensures that information is provided to the operator properly. The display has also been designed with an interactive interface to follow any movement of the crane from a safety perspective, which helps to limit unintended operations and maintain utmost safety.

### ML Anti-two block

A new anti-two block using a lifting height indication device is offered as a standard equipment. When a height restriction is set in advance in the lifting height meter, the slowdown function will kick in as the restricted height is approached to prevent hook overhoist. Together with the anti-two block switch, the lifting height moment limiter provides a redundant level of safety against hook overhoist, leading to improved safety.

Note) This function plays a supplementary role to the existing moment limiter and use of this equipment alone is prohibited by laws and regulations.





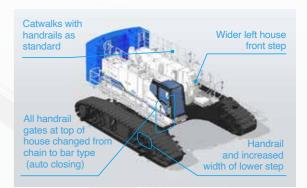
#### Swing restriction

This device prevents the crane from swinging into objects and causing damage, by notifying the operator of the swinging range and automatically stopping the crane when required. The result is an added level of safety when working in tight areas.



### Drum and rear view monitor system OPTION

Four monitoring cameras have been installed to make it easier to oversee the condition of the front /rear drum, boom hoist drum, back and left-rear. For added safety, checks of each stage of operation are also easier as the wide screen is connected to switchable cameras.



### Safer and smoother access

Catwalks with handrails are now included as standard. Other changes to further enhance accessibility include a handrail added to the lower step, wider front step on the left of the house, and the use of bar type gates. Better accessibility ensures the utmost safety for all personnel working on job sites.

Note) Catwalks with no handrails are also available.

#### Other safety functions and devices

- Winch drum lock (front, rear) Anti-two block Individual winch operation lever locks

  - Gate lock lever Firewall
- Three color percentage indicator OPTION
- Emergency engine stop switch • Wider skywalk (made by FRP) OPTION

### SCX1200-3 COMFORT

### Enhanced visibility and functionality with greater comfort.

To provide operators with greater comfort over a longer work span, HSC has designed the crane to be easy to use from the ground up. Design elements such as excellent visibility and an optimum working position help to reduce operator fatigue, while at the same time increasing comfort and functionality to ensure maximum performance, day-in, day-out.



Major improvements to operating field of view

The cab has extra-wide windows to improve visibility in all directions. Green tinted safety glass has been used all round to protect the operator from UV rays and objects that may have come free during operation. A new wiper provides a greater area of visibility when working in rain.



More comfortable operator seat

The operator's seat provides superior comfort—the lower headrest caters to operators wearing helmets, while a new seat heater further increases comfort during work.



Insulated roof window glass

New insulating glass has been used for the roof window to shut out more than 90% of UV and mid-infrared light. This helps to prevent sunburn and ensure a more comfortable working space by limiting the rise in temperature.





Optimized lever and switch lavout

### Cross operation lever OPTION

Cross operation lever is provided for a good, easy and comfortable operation for two main operating drums, boom hoist drum and swinging. For travel motion, two armchair levers are provided behind right-hand cross operation lever for operator comfort.



\* The Bluetooth® work mark and logos are registered trademarks owned by Bluetooth SIG, Inc. \* Furopean specification only

### SCX1200-3 ECOLOGY

### Clean and economical. Environmentally-friendly for mankind and society.

A new greener engine delivers clean power required for HSC's new generation of cranes. This advanced, environmentally-friendly technology ensures a more pleasant experience for everyone, surrounding towns, well into the future. Fuel consumption has been fine-tuned for more economic operation, which also presents major benefits from a management perspective.





#3 All levers are neutral

#### Compatible with biodiesel

The engine can also run on biodiesel and other BDF or HVO. Note: Use HVO that meets European specification EN15940. BDF: Bio Diesel Fuel HVO: Hydrotreated Vegetable Oil Contact our stributor for more details

#### Technologies to improve fuel efficiency

In addition to improvements to the engine combustion efficiency, paired with enhanced hydraulic controls, auto idle stop functions and Eco winch mode have also been used to comply with more stringent exhaust gas regulations as well as improve fuel economy.



### AUTO IDLE STOP

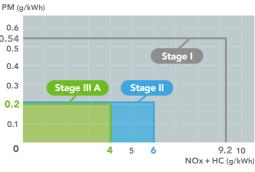
Reduce fuel consumption and running cost	Engine RPM	Idle stop notice whe Stop engine 10 seco					
9 conditions to get Idle stop							
#1 Idle stop main switch ON #2 Engine warmed up		lle engine speed lot over load	#7 Swing brake ON #8 Working mode				

### Powered with a clean engine

Clean performance (EU)

Powered with an environmentally-friendly engine that is equivalent to EU stage III A and US Tier 3 emissions regulations. A major reduction in exhaust gas emissions and a reduction in fuel consumption help to decrease CO2 emissions. The new engine and power train have been engineered to be even more environmentally-friendly.

0.54





#6 Not free fall mode #9 Keep #1 to #8 more than 7 seconds

### Counter weights with outstanding recyclability

Environmentally-friendly design with counter weights made from cast weights that can easily be recycled.



# Utmost reliability on work sites. Today, and decades into the future.



There are numerous ways to measure quality. Reliability that ensures peace of mind during daily operations is just one. HSC has designed the SCX1200-3 from early on in the development stage to deliver enhanced durability and ease of maintenance. Engineered with a safe design for improving operating capabilities and reducing running costs, HSC cranes have evolved to deliver more benefits than ever before.

# **REMOTE SENSING**







High-durability ox type track sho ers with 20% greater



Four upper rollers

#### Even easier maintenance

eco-management standards.

A central layout has been used for inspection equipment, combined with more gauge ports and a host of other useful functions. Maintenance has been made so much easier with improvements to engine servicing, and a layout that makes each filter and fan belt a breeze to replace.

production, all the way through to durability testing. Every aspect has been honed to ensure reliability, including a stronger lower frame, and greater precision load cells and

boom angle sensor. HSC has developed a truly environmentally-friendly crane for all, built on strict

